



### Ontario's Labour Market in 2021

### Labour market experiences strong but uneven recovery

**Briefing Deck** 





#### Outline

- Ontario's labour market performance in 2021
- Uneven pace of recovery to 2019 pre-pandemic employment levels by different groups
- Lingering impacts of the pandemic on labour market



5%

Ħ

Ż

## Ontario's labour market performance in 2021



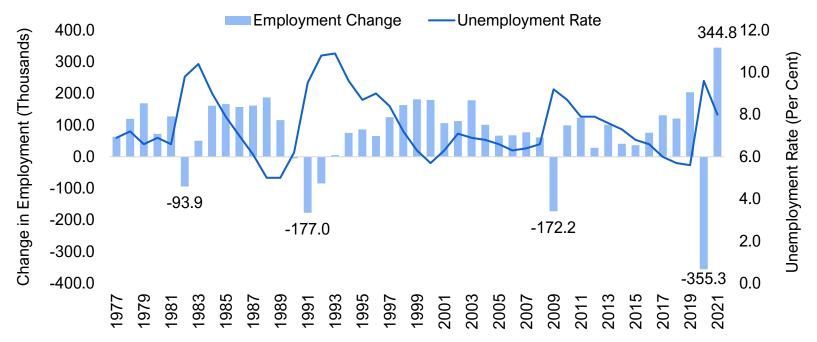


# 5% Ų 2

4

### Jobs rebounded strongly in 2021 as the economy gradually reopened

- Ontario gained 344,800 jobs in 2021 (or 4.9 per cent), the largest annual increase in employment on record.
- The annual unemployment rate declined to 8.0 per cent in 2021 but remained above the 2019 pre-pandemic rate of 5.6 per cent.

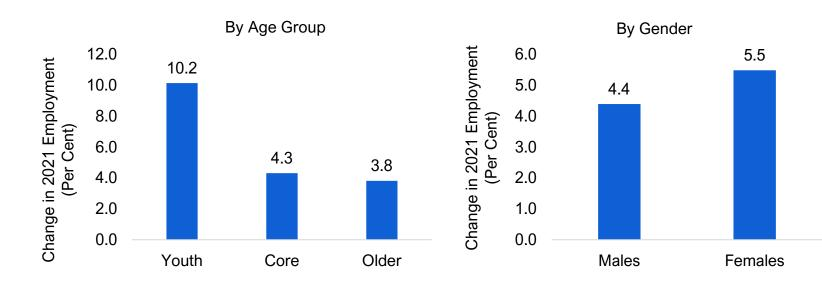


Source: Statistics Canada and FAO.



#### Jobs gains were widespread in 2021

- The increase in employment in 2021 was experienced across all major age groups, and for male and female workers.
- Many industries that employ a large share of youth and female workers reopened throughout the year, driving strong job gains for these groups.



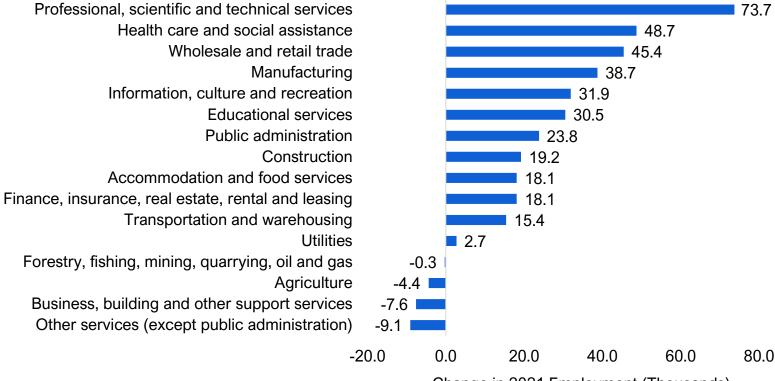
Source: Statistics Canada and FAO.





#### Most industries experienced job gains in 2021

- About two-fifths of the increase in service-sector employment was driven by industries where jobs can be performed remotely.
- Some low-wage industries with close customer contact saw weaker growth.



Change in 2021 Employment (Thousands)

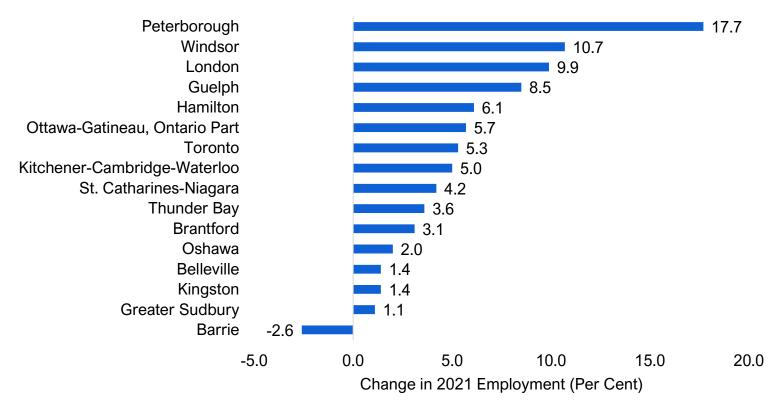
Source: Statistics Canada and FAO.



Ħ

### Employment grew in most of Ontario's major cities

- Peterborough and Windsor saw the fastest pace of job growth in 2021.
- Barrie was the only city to experience a decline in employment.



Source: Statistics Canada and FAO.

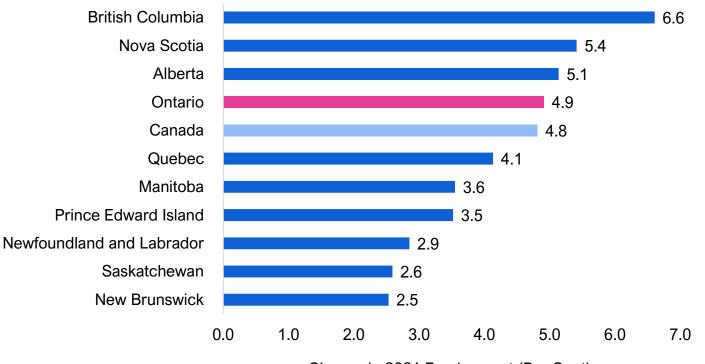


5%

Ħ

### Ontario had the fourth fastest pace of job growth among the provinces

 Ontario (4.9 per cent) recorded the fourth fastest pace of job gains in 2021, trailing British Columbia, Nova Scotia and Alberta.



Change in 2021 Employment (Per Cent)

Source: Statistics Canada and FAO.



Ħ

### Uneven pace of recovery to 2019 pre-pandemic employment levels by different groups



5000

٩

¢

Ų

X

8

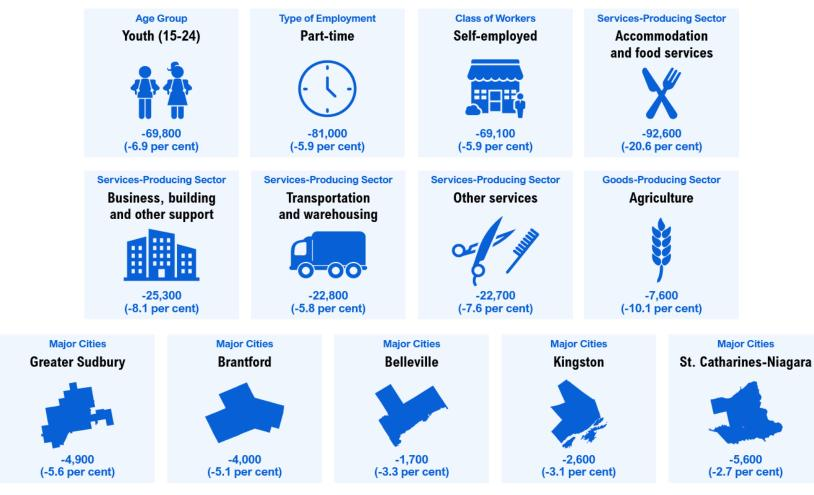
ি

B

200

ÎIÎ

### Employment among some groups remained below the 2019 pre-pandemic level



Source: Statistics Canada and FAO.



5.

せ

# Lingering impacts of the pandemic on the labour market





11

300

:(\$)

S.

ы М

¢

Ø

XX 283

**A** 

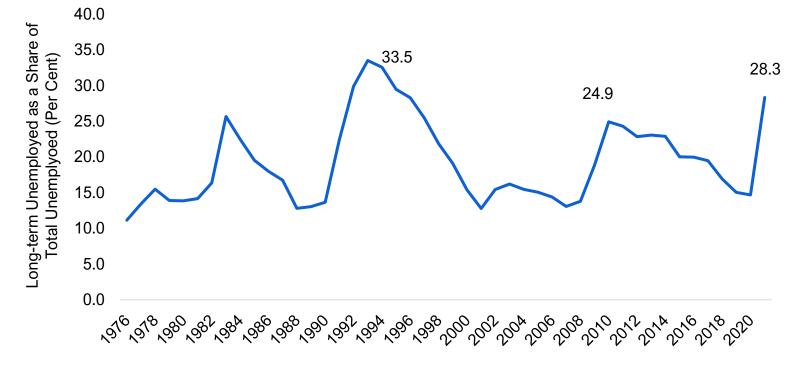
B

200

 $\overline{\Pi}$ 

#### Long-term unemployment elevated

- The share of unemployed individuals who did not have a job for six months or longer climbed to its highest since the early 1990s.
- Long-term unemployment can result in skill erosion and make reemployment more difficult for job searchers.



Source: Statistics Canada and FAO.



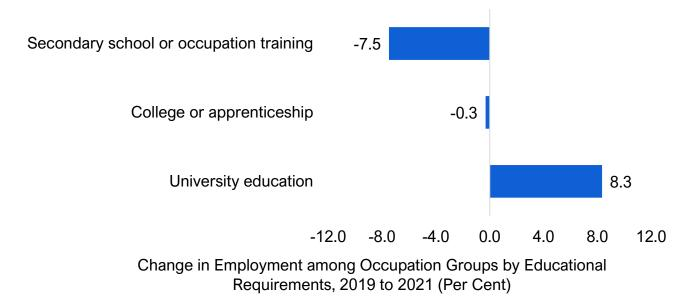
**5**%

Ħ

S

#### Shifting skill requirements

- Since 2019, employment gains have been concentrated in positions that usually require a university education (8.3 per cent or 196,900) while losses were observed in occupations that require less education.
- Shifting skill requirements could present challenges to Ontarians with lower education levels or less resources to upgrade their skills.



Source: Statistics Canada and FAO.

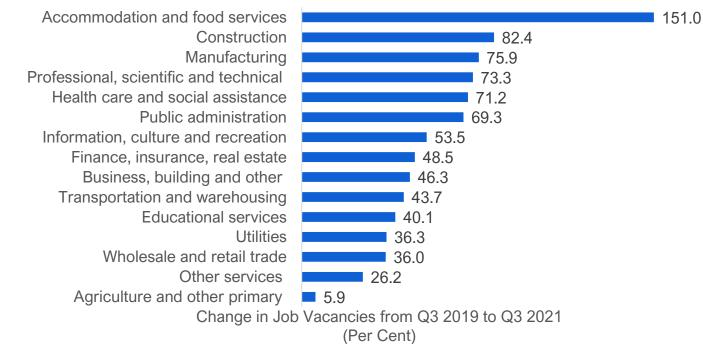


Ħ

14

### Job growth slow in some sectors despite record vacancies

- Hiring challenges in several industries resulted in sharply higher job vacancies coupled with weak employment growth in 2021.
- This could be challenging for small businesses, especially in accommodation and food services. Persistent labour shortage could also affect productivity and competitiveness in the broader economy.



Source: Statistics Canada and FAO.



### Thank you!





2 Bloor Street West, Suite 900, Toronto, Ontario, M4W 3E2 416.644.0702 <u>info@fao-on.org</u>

fao-on.org

